


Re-opening the Reefton Goldfield, New Zealand

Historical Production of + 2Moz Au @ 16g/t

Corporate Presentation – 17 August 2020



Disclaimer and Forward-looking Statements



These presentation materials and the accompanying verbal presentation (together, the **Presentation Materials**) are confidential and have been prepared by Condamine Resources Limited ACN 619 211 826 (to be renamed Siren Gold Limited) (**Company**). By receiving the Presentation Materials, you acknowledge and represent to the Company that you have read, understood and accepted the terms of this disclaimer.

It is the responsibility of all recipients of these Presentation Materials to obtain all necessary approvals to receive these Presentation Materials and receipt of the Presentation Materials will be taken by the Company to constitute a representation and warranty that all relevant approvals have been obtained.

NOT AN OFFER

These Presentation Materials are for information purposes only.

The Presentation Materials do not comprise a prospectus, product disclosure statement or other offering document under Australian law (and will not be lodged with the Australian Securities and Investments Commission) or any other law.

The Presentation Materials also do not constitute or form part of any invitation, offer for sale or subscribe for any solicitation for

NOT INVESTMENT ADVICE

The Presentation Materials are not investment or financial product advice (nor tax, accounting or legal advice) and are not intended to be used for the basis of making an investment decision. Recipients should obtain their own advice before making any investment decision.

SUMMARY INFORMATION

The Presentation Materials do not purport to be all inclusive or to contain all information about the Company or any of the assets, current or future, of the Company. The Presentation Materials contain summary information about the Company and its activities which is current as at the date of the Presentation Materials. The information in the Presentation Materials is of a general nature and does not purport to contain all the information which a prospective investor may require in evaluating a possible investment in the Company or that would be required in a prospectus or product disclosure statement or other offering document prepared in accordance with the requirements of Australian law or the laws of any other jurisdiction, including the United States of America.

The Company does not undertake to provide any additional or updated information whether as a result of new information, future events or results or otherwise.

PRE-PROSPECTUS LODGEMENT ADVERTISING DISCLAIMER

The capital raising referenced in the Presentation Materials will be undertaken by the Company in connection with its proposed listing on ASX. The Company is in the process of preparing a prospectus (**Prospectus**) for the offer of fully paid ordinary shares in the capital of the Company (**Shares**) in relation to the capital raising contemplated by the Presentation Materials. A copy of the Prospectus is anticipated to be available by late August 2020 and will be available on the Company's website. All offers of Shares for the capital raising referred to in this presentation will be made in, or accompanied by the Prospectus. Investors should consider the Prospectus.

FORWARD LOOKING STATEMENTS

Certain statements contained in the Presentation Materials, including information as to the future financial or operating performance of the Company and its projects, are forward looking statements. Such forward looking statements

- a) are necessarily based upon a number of estimates and assumptions that, while considered reasonable by the Company, are inherently subject to significant technical, business, economic, competitive, political; and social uncertainties and contingencies;
- b) involve known and unknown risks and uncertainties that could cause actual events or results to differ materially from estimated or anticipated events or results reflected in such forward looking statements; and
- c) may include, among other things, statements regarding estimates and assumptions in respect of prices, costs, results and capital expenditure, and are or may be based on assumptions and estimates related to future technical, economic, market, political, social and other conditions.

The Company disclaims any intent or obligation to publicly update any forward looking statements, whether as a result of new information, future events or results or otherwise. The words "believe", "expect", "anticipate", "indicate", "contemplate", "indicate", "contemplate", "indicate", "continue", "budget", "estimate", "may", "will", "schedule" and similar expressions identify forward looking statements. All forward looking statements are qualified by the foregoing cautionary statements. Recipients are cautioned that forward looking statements are not guarantees of future performance and accordingly recipients are cautioned not to put undue reliance on forward looking statements due to the inherent uncertainty therein.

NO LIABILITY

The Company has prepared the Presentation Materials based on information available to it at the time of preparation. No representation or warranty, express or implied, is made as to the fairness, accuracy or completeness of the information, opinions and conclusions contained in the Presentation Materials. To the maximum extent permitted by law, the Company, its related bodies corporate (as that term is defined in the *Corporations Act 2001 (Commonwealth of Australia)*) and the officers, directors, employees, advisers and agents of those entities do not accept any responsibility or liability including, without limitation, any liability arising from fault or negligence on the part of any person, for any loss arising from the use of the Presentation Materials or its contents or otherwise arising in connection with it.

CONFIDENTIALITY & COMPETENT PERSONS STATEMENT

The contents of these Presentation Materials are confidential. These Presentation Materials are being provided to you on the condition that you do not reproduce or communicate them or disclose them to, or discuss them with, any other person without the prior written consent of the Company. The information contained in this report relating to exploration results relates to information compiled or reviewed by Mr Paul Angus. Mr Angus is a member of the Australasian Institute of Mining and Metallurgy and is a director of and consultant to the Company. Mr Angus has sufficient experience of relevance to the styles of mineralisation and the types of deposit under consideration, and to the activities undertaken to qualify as Competent Persons as defined in the 2012 edition of the JORC "Australasian Code for Reporting of Exploration Results, Mineral Resources and Ore Reserves". Mr Angus consents to the inclusion in the Presentation Materials of the matters based on information in the form and context in which it appears.

4>

Introducing Siren Gold





FOCUSED ON HIGH GRADE REEFTON GOLDFIELD

~850km² tenement package in a "goldfield" that produced + 2Moz gold @ ~16g/t from 84 mines



PROVEN MINING ADDRESS

Historical production on the Siren Gold tenements of 268koz @ >25g/t



UNDER-EXPLORED & HIGHLY PROSPECTIVE

35km long structural corridor with no modern exploration



DRILL READY WITH IMMEDIATE DRILL TARGETS

Big River and Alexander River



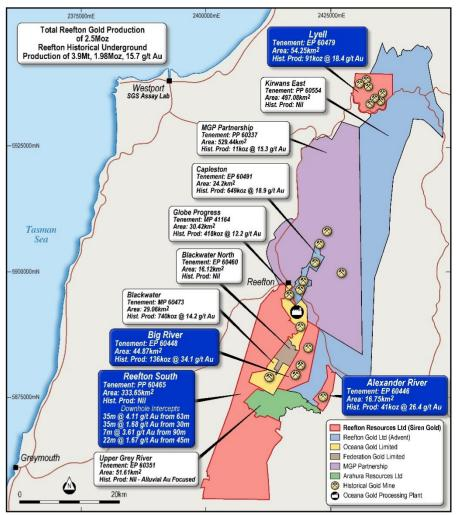
Reefton Goldfield New Zealand



A Proven "High Grade" Mining District

- The Reefton Goldfield is located on the West Coast of the South Island of New Zealand.
- The Goldfield discovered in 1866 is acknowledged as once forming part of the huge Victorian Goldfield in Australia with the region having geological similarities to the 4.5m ounce Fosterville Gold Mine in Victoria owned by Kirkland Lake Gold.
- The Reefton Structural corridor extends for 35km in length (Nth to Sth) and produced over 2 Moz. Au at 16g/t from 84 historical mines (cut off grade ~15g/t Au).
- Most underground mining ceased circa WWII (1942). The Goldfield has never been subject to modern exploration techniques.
- The Big River permit adjoins the Blackwater Mine, which operated between 1908 1951, producing ~740koz @ 14.6g/t Au. The current inferred resource at Blackwater is 700koz @ 23g/t Au.
- The 1.6mtpa Globe Progress processing plant owned by OceanaGold Corp (OGC) and currently on care and maintenance is within trucking distance.





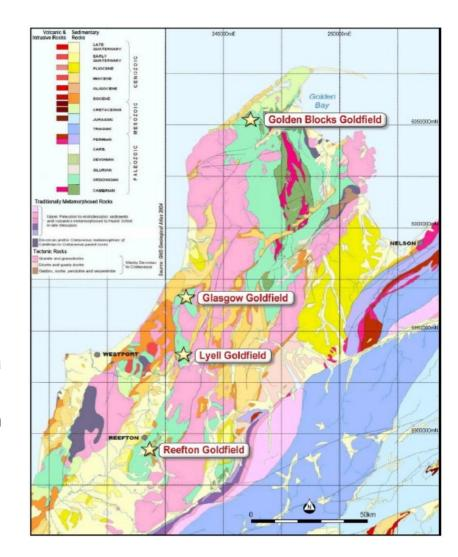


Reefton is a "Gold Field" not just a single gold mine



Reefton Gold - Mining in New Zealand

- The Big River and Alexander River tenements were granted in May / June 2018 and Drill Permits received in May 2019 (6 months).
- Reefton South prospecting and Lyell exploration permits were granted in May / June 2018.
- Federation Gold finalised agreement with OGC in July 2018 on the Blackwater Mine and received a Mining Licence in December 2018 (6 months).
- Federation Gold has since completed ground works around the proposed portal site to develop twin declines.
- In December 2019 the New Zealand Government backed Provincial Growth Fund approved a NZ\$15M loan for Federation Gold to re-establish the Blackwater Mine.
- In August 2020, Federation Gold secured \$50m co-funding from Australian Super to take a 49% stake in the company.
- Other investment in the region includes Clive Palmer's Mineralogy and Advent Gold, which is backed by prominent Canadian investors including Eric Sprott.
- New Zealand has an extensive and successful history of gold mining, with country's largest producer, OGC, currently operating the Waihi and Macraes gold mines, which produce over 200koz. p.a. Macraes has operated continuously since 1990.







Key Projects

- Alexander River
- Big River
- Reefton South
- Lyell Goldfield



Alexander River - 1.2km long outcropping quartz reef



Produced 41koz at 26.4g/t Au (cut off ~15g/t Au).

- Mine closed in 1942 due to WWII with little modern exploration since.
- Historical production from the McVicar lode with other reefs defined.
- 1.2km long outcropping quartz reef with mineralisation well defined by surface trenching over 800m long and 4m wide @ ~8g/t Au.

4.2m @ 7.6 g/t Au

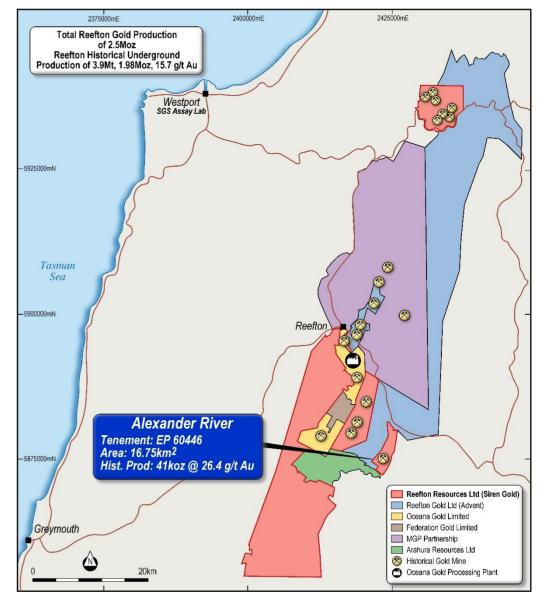
Trench M (Bruno)



Trench J (Bruno)



From Trench Lc (Bruno)



Alexander River - Significant resource potential

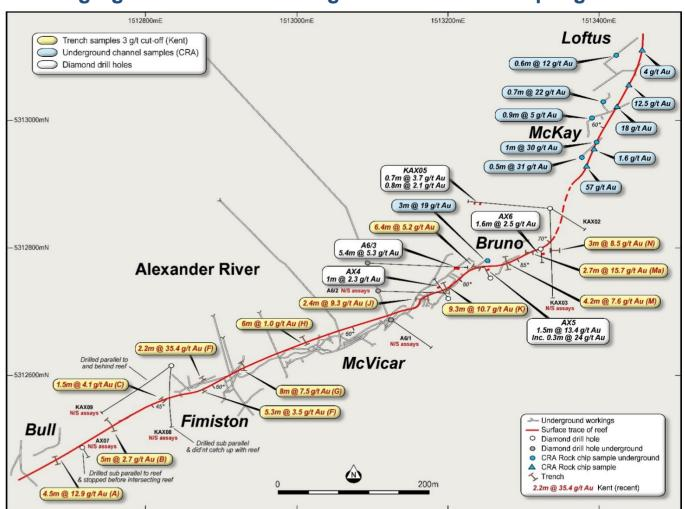


Trenching of mineralised outcrop over 800m long, 4m wide @ +8.0g/t

Surface trenching grades

4.5m @ 12.9g/t Au (Bull)
8.0m @ 7.5g/t Au (McVicar)
2.2m @ 35.4g/t Au (McVicar)
9.3m @ 10.7g/t Au (Bruno)
4.2m @ 7.6g/t Au (Bruno)
3.0m @ 19.0g/t Au (Bruno)
3.0m @ 8.5g/t Au (Bruno)

High-grade trench & underground channel sampling



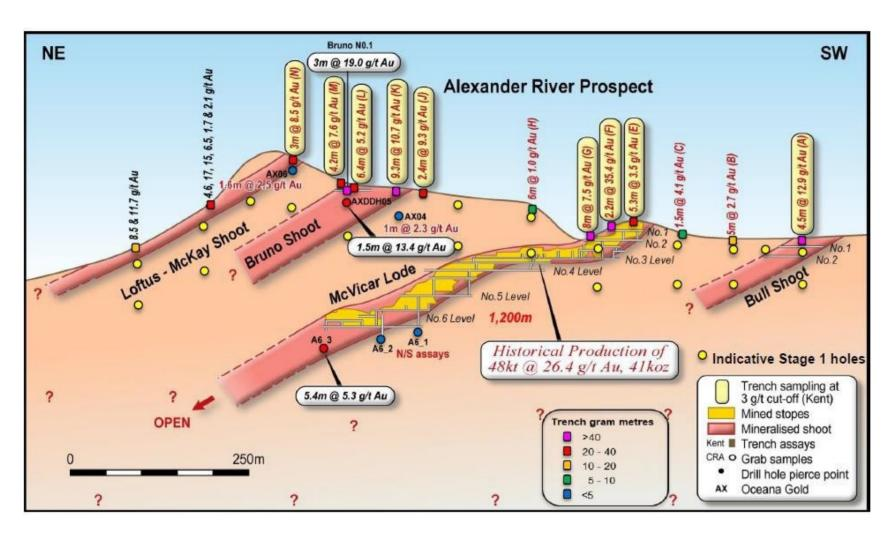
2.7m @ 15.7g/t Au (Bruno)

2.4m @ 9.3g/t Au (Bruno)

Alexander River - Exploration Strategy



"High Grade" veins within the 1,200m long quartz reef



Drilling Strategy (3,700m)

- Phase 1 Drilling 1,500m
- 24 drill holes 100m apart with two holes per section
- Intersecting reef at 25m and 75m effective depth coverage 100m below surface
- Phase 2 Drilling 2,200m
- 12 drill holes 100m apart
- Depth coverage 150m below surface



Alexander River - Comparable to Blackwater



Alexander River ~ 15km SW of Blackwater

Alexander River

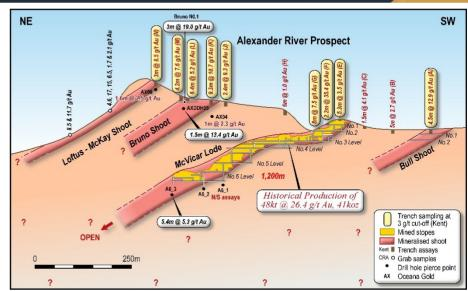
Siren Gold

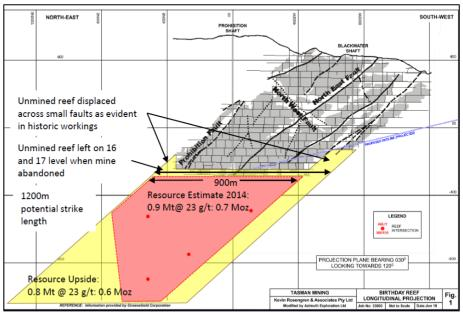
- 1,200m long strike length.
- Historical production of 41koz @ 26.4g/t Au (ceased during WWII).
- McVicar Lode mined to 250m and current depth potential unknown.
- Alexander River potentially larger than Blackwater due to increased strike length (800m – 1,200m).

Blackwater

Federation Gold

- 800m long strike length.
- Historical production of 1.58Mt @ 14.6g/t Au for 740koz to 700m depth.
- Mined to 700m and open at depth to 1,500m.
- Inferred resource 700koz to a depth of 1,500m (0.9Mt @ 23g/t Au).
- Federation Gold agreement with **OGC** to purchase asset and provide first US\$5m funding Mining permit approved in **(6 months)**.
- Secured \$50m investment from Australian Super and \$15 loan from NZ government backed Provincial Growth Fund.





Big River - Historical production 34.1g/t Au



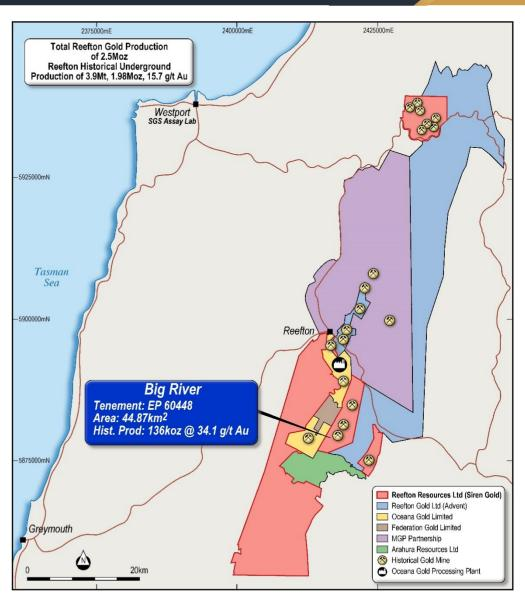
Big River vein outcrop

- Historical Production of 136koz at 34.1g/t Au (cut off grade ~15g/t Au)
- Mined to 560m from 12 levels.
- Big River closed in 1942 due to WWII.
- Drill-ready with multiple high grade drill targets.





Big River vein outcrop



Big River - High grade intersections & drilling strategy



Historical diamond drilling OCG 2012

Drill downhole intercepts

20m @ 8.1g/t Au from 127m incl.

0.8m @ 71.5g/t Au & 0.7m @ 54.5g/t Au (BR004)

3m @ 18.5g/t Au from 147m incl.

1m @ 45.2g/t Au (BR009)

1.5m @ 17.4g/t Au from 154m incl.

0.5m @ 50.4g/t Au (BR009)

2.0m @ 12.1g/t from 99m Au incl.

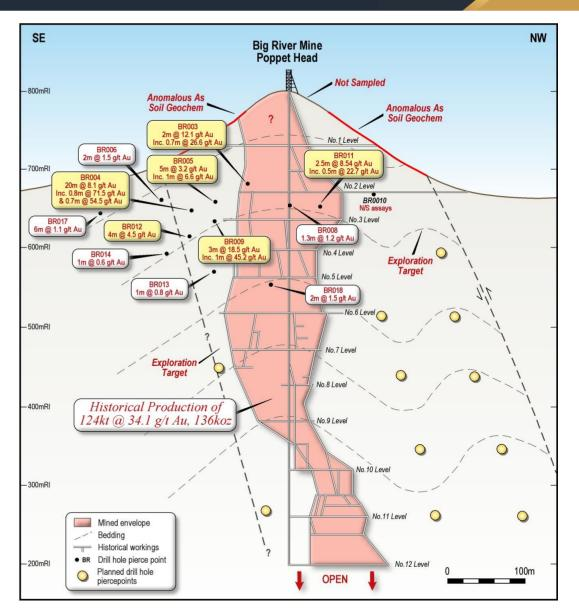
0.7m @ 26.6g/t Au (BR003)

2.5m @ 8.5g/t Au from 139m incl.

0.5m @ 22.7g/t Au (BR011)

Follow up drill strategy - 2,800m to test 2nd anticline structure

- **Phase 1** Drill 10 x holes (1,800m)
- Phase 2 –Drill 7 x holes (1,000m)

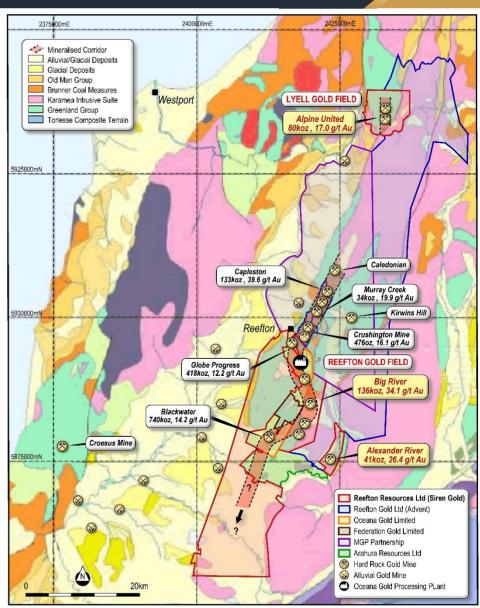


Reefton South - Opportunity to extend the goldfield south



Significant exploration corridor

- Most other areas in the Reefton goldfield had surface outcropping mineralisation on which shafts were sunk and historical mining took place.
- The Reefton South ~333sq. km tenement covers the Greenland Group rocks located:
 - West of the Globe-Progress mine which produced 938koz. Au; and
 - South of the Blackwater Mine which produced 740koz @ 14.6g/t with an Inferred Resource of 700koz. @ 23g/t.
- The Greenland Group rocks lie beneath a glacial moraine cover which has masked the outcrops for previous explorers with no historical production.
- Huge opportunity for new discoveries with deeper drilling and by applying modern techniques.
- Drilling downhole intercepts 2010:
 - 35m @ 1.68g/t Au (from 30m)
 - 22m @ 1.67g/t Au (from 45m)
 - 35m @ 4.11g/t Au (from 63m)
 - 7m @ 3.61g/t Au (from 90m)
- Opportunity to extend the mineralised corridor that has produced 2.5Moz further to the south.



Lyell - 1.4km long surface soil geochemical anomaly



The Lyell goldfield produced 91koz gold @ 18.4g/t from 21 mines

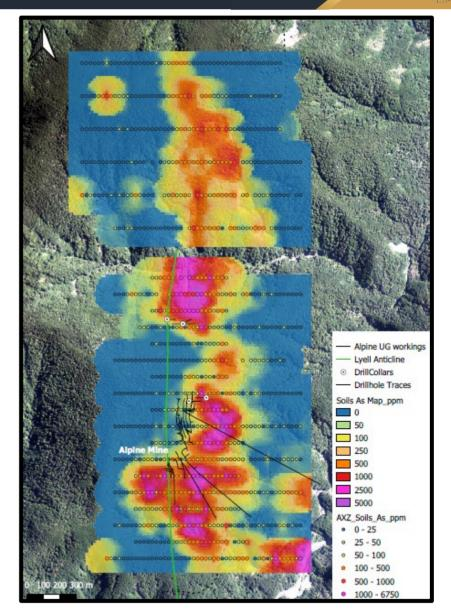
- The largest Alpine United was mined to a depth of 550m and produced **80,514oz** gold @ **17g/t** recovered between 1874 -1911 (Alpine mine at bottom of image)
- Strong Arsenic soil anomaly over 1.4kms and open to the north (Alpine Mine Sth)
- Initial work program focused on mapping, geochemical and geophysical surveys to evaluate drill targets over the 1.4km strike.

Mine	Quartz crushed (t)	Production (oz)	Grade (g/t)
Alpine United	149,024	80,514	17
Lyell Creek	135	450	104
Break of Day	2,180	4,598	66
Croesus	2,773	1,897	21
Tyrconnell	201	1,672	259
United Italy	513	2,219	69
Total	154,826	91,350	18.4



Picture: Nuggets from Lyell tenements (Source: Nelson Weekly https://nelsonweekly.co.nz/2020/02/gold-digger-unearths-a-gem/)


Two nuggets of 3.7oz and 1.2oz recently recovered adjacent to the Lyell tenements.




Lyell Goldfield between 1874 and 1911



Lyell Goldfield Mine and Battery







IPO Details



- > IPO 40m shares @ 25c
- Raise \$10m
- Shares post IPO ~81m
- EV of \$9.7m *(after offer costs)
- Board & Management ~ 23%

IPO Details - Capital Structure and Use of Funds



Capital Structure

Current shares on issue	40.9m
IPO Price	\$0.25
IPO Proceeds	\$10m
IPO Shares	40m
Total Shares on issue (post IPO)	80.9m
Post raise Market Cap (at issue price)	\$20.2m
Post raise EV (after offer costs)	\$9.7m
Options (exercise prices 25c - 37.5c)	20m
* ~ \$10.5m cash position after offer cost	

IPO shareholder structure

Board & Management	22.8%
Other shareholders	27.8%
IPO shareholders	49.4%
Total	100%
Escrowed Shares	~30%

Proposed Use of Funds	Total	%
Alexander River drilling (3,700m)	\$2.5m	25%
Alexander River mapping, sampling & geophysics	\$175k	2%
Big River drilling (2,200m)	\$2.5m	25%
Big River mapping, sampling & geophysics	\$400k	4%
Reefton South drilling	\$2.2m	22%
Reefton South mapping, sampling & geophysics	\$350k	3.5%
Lyell mapping, sampling & geophysics	\$150k	1.5%
Working capital*	\$875k	7.5%
Expenses of the Offer	\$850k	8.5%
Total	\$10m	100%

^{*}Existing cash reserves of \$1.5m to provide additional working capital post listing.

SIREN GOLD IS TARGETING A LISTING SEPTEMBER / OCTOBER 2020

72% IPO funds to be spent on drilling 83% IPO funds to be spent in-ground

Board of Directors





Dave Filov BCom LLB
Non-Executive Chairman

- Corporate lawyer with over 10 years' experience advising on equity capital markets, mergers & acquisitions, IPOs, backdoor listings, and corporate governance
- Corporate Partner at national law firm HWL Ebsworth Lawyers
- Comprehensive knowledge of the JORC Code 2012, gained from his four years at the ASX
- Recommended Corporate Lawyer Western Australia by Doyle's Guide 2017 to 2019



Brian Rodan FAUSIMM Managing Director

- Mining Executive with 43 years' experience.
- Managing Director and owner of Australian Contract Mining Pty Ltd (ACM), a mid-tier contracting company that successfully completed \$1.5B worth of work over a 20 year period. ACM was sold to an ASX listed gold mining company in 2017.
- Founding Director of Dacian Gold Limited who purchased the Mt Morgans Gold Mine from the Administrator of Range River Gold Ltd. After listing on the ASX in 2012 Mr Rodan was Dacian's largest shareholder.
- Executive Director of Eltin Limited. 15 year tenure with Australia's largest full service ASX listed contract mining company with annual turnover of \$850M(+).



Paul Angus BSC Hons Geology MAusIMM Executive Technical Director

- Exploration Geologist with 30+ years of mining & geology experience resident in NZ
- As Exploration Manager, discovered >3Moz at Macraes, Reefton and Sams Creek
- New Zealand-based having held senior management roles with OceanaGold
- Graduate from Otago University



Keith Murray Bacc CAANZ **Non-Executive Director**

- Chartered accountant with 40 years experience at General Manager level in audit, accounting, tax, finance, treasury and corporate governance.
- Mr Murray is currently General Manager Corporate and Company Secretary for the Heytesbury Group.
- During the 1990's Mr Murray was General Manager Corporate and joint Company Secretary for Eltin Limited, a leading Australian based international mining services company



Siren Gold Summary



- Large holding in a proven high grade "goldfield"
- 24 months of drilling news flow post IPO
- Huge potential for significant new discoveries
- Multiple opportunities for exploration success



Siren Gold Highlights




Dominant position in a proven high-grade goldfield (+2Moz Au @ 16g/t)


- Siren Gold Tenements Have the potential for multiple high-grade mines feeding a centralised mill (~10g/t)
- Targeting Q3 IPO Immediate commencement of drilling high grade targets at Alexander River (>26g/t Au) and Big River (>34g/t Au)
- Active news flow Aim of achieving a fast maiden JORC Resource at both Alexander River and Big River projects.
- Increasing investment in the Reefton Goldfields with a supportive government regulatory system.
- Board and management have a strong track record for discovery in New Zealand and significant U/G mining experience.
- Recent listings of historical high grade (+10g/t) mines who have unlocked significant value for shareholders.
- Examples include:
 - Bellevue Gold (BGL) Bellevue project 800koz historical production at 15g/t now ~\$900m market cap.
 - **Spectrum Gold (SPX)** Penny West 85koz historical production at 21g/t ~\$200m takeover by Ramelius Resources.
 - **Auteco Minerals (AUT)** Pickle Crow 1.5Moz historical production at 16g/t now ~\$330m market cap.
- Siren Gold has multiple projects with high grade historical production, providing shareholders with substantial leverage to early exploration success.





Reefton Goldfield 100 years of Historical Mining









Brian Rodan | Managing Director

Level 2, 41- 43 Ord Street West Perth, Western Australia

T: +61 8 6458 4200

E: brodan@sirengold.com.au

Paul Angus | Executive Director

Level 4, 18 Princes Street Dunedin, New Zealand

T: + 64 274 666 526

E: pangus@sirengold.com.au

www.sirengold.com.au

Lead Manager:



Sam Turner | Director Stephen Brooke | Associate Director

T: +61 8 6160 8700

E: sam.turner@morgans.com.au

T: +61 8 6160 8700

E: stephen.brooke@morgans.com.au

www.morgans.com.au

